

Data sheet

MMIGRS2

Programmable controller



MMIGRS2 is MCX's family remote interface. It's fitted with a graphic display that allows a complete customization of the user interface. The connection with every unit of the MCX range is made through the CANbus network. All the information about the user interface is loaded inside the MCX controller; that's why there is no need of programming the MMIGRS2 interface.

MMIGRS2 is powered externally or from the controller which it is connected to and automatically shows its user interface.

Features MMIGRS2

- Full graphic LCD display, 128x64 dots resolution
- Easy connection to MCX CANbus network through telephone plug and CAN connector
- No need to be programmed: information about user interface is loaded from the MCX controller
- Powered by the MCX which it is connected to
- Dimensions 88x150 mm
- · Panel and wall mounting
- IP64 protection rating on panel version

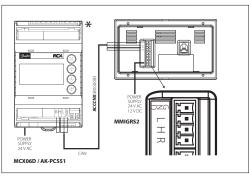


General features

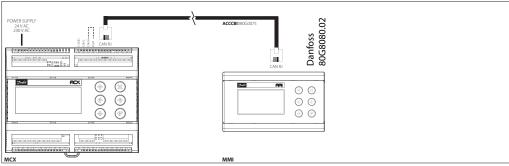
FEATURES	DESCRIPTION	
Power supply	From the MCX through the RJ12 telephone connector	
	12 – 30 V DC SELV (separate power supply is recommended)	
	24 V AC +10% / -15% SELV (separate power supply is recommended)	
	Maximum power consumption: 1.5 W	
Plastic housing	Self extinguishing V0 according to IEC 60695-11-10 and glowing / hot wire test at 960 °C according to IEC 60695-2-12	
Ball test	125 °C according to IEC 60730-1	
	Leakage current: ≥ 250 V according to IEC 60112	
Operating conditions	CE: -20T60 / UL: -20T60, 90% RH non-condensing	
Storage conditions	-30T80, 90% RH non-condensing	
Integration	In Class I and / or II appliances	
Index of protection	IP64 ~ NEMA3R (panel version)	
	IP40 (wall version)	
Period of electric stress across insulating parts	Long	
Resistance to heat and fire	Category D	
Immunity against voltage surges	Category II	
Software class and structure	Class A	
Approvals	CE mark This product is designed to comply with the following EU standards: • Electromagnetic compatibility EMC directive 2014/30/EU: - EN 61000-6-4: 2007 +A1: 2011 (Emissions standard for industrial environments) - EN 61000-6-2: 2005 (Immunity for industrial environments) • RoHS directive 2011/65/EU and 2015/863/EU: - EN50581: 2012 UL approval: • UL file E31024	



Connection diagram: MCX or MCX06 connection



CANH-R connection should be done only on the first and last element of the network



- * NOTE: when MMI is not connected to Danfoss controller via telephone cable, the autodetection feature of the MCX CAN address will not work

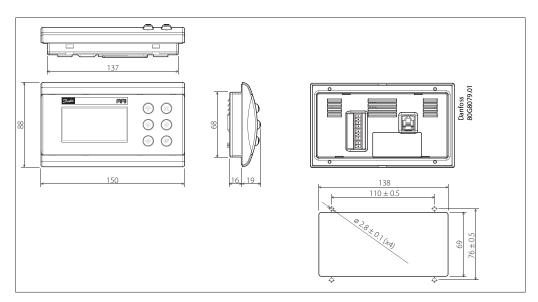
 Therefore check the following MMIGRS2 setting:
 1) enter BIOS menu pressing and holding X + Enter keys for 5 seconds
 2) select "MCXselection"-> "Manual Mode" and set the CAN address of the MCX06 you wish to connect to

Connection

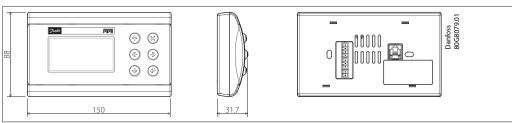
CONNECTORS	ТҮРЕ	DIMENSIONS
Power supply	24 V AC - 2 way screw plug-in connector type	• pitch 3.5 mm
connector		• section cable 0.08 – 1.5 mm ²
CAN	4 way screw plug-in connector type	• pitch 3.5 mm
connector		• section cable 0.08 – 1.5 mm ²
CAN-RJ	6/6 way telephone RJ12 plug type	
connector		



Dimensions Panel mounting



Dimensions Wall mounting



User interface

TYPE	FEATURES	DESCRIPTION
LCD	Display	Graphical LCD blue transmissive
display	Backlight	White LED backlight adjustable via software
	Contrast	Adjustable via software
	Format	128 x 64 dots
	Active visible area	66.5 x 33.2 mm
Keyboard	Number of keys	6, white LED backlight keys individually managed via software
	Keys function	Set by the application software
Mounting	Panel mounting	See the drilling template in figure, using the screws supplied in the packaging
	Wall mounting	Standard 3 modules box

Product part numbers

DESCRIPTION	CODE NO.
MMIGRS2, REMOTE DISPLAY, PANEL, S	080G0294
MMIGRS2, REMOTE DISPLAY, WALL, S	080G0295
MMIGRS2, REMOTE DISPLAY, PANEL, I (27 pieces)	080G0297

Note: both single pack codes (S) and industrial pack codes (I) include standard kit connector

Accessories part numbers

DESCRIPTION	CODE NO.
ACCCBI, TELEPHONE CABLE USER INTERFACE CONNECTOR, 1.5m CABLE	080G0075
ACCCBI, TELEPHONE CABLE USER INTERFACE CONNECTOR, 3m CABLE	080G0076

Danfoss can accept no responsibility for possible errors in catalogues, brochures and other printed material. Danfoss reserves the right to alter its products without notice. This also applies to products already on order provided that such alterations can be made without subsequential changes being necessary in specifications already agreed.

All trademarks in this material are property of the respective companies. Danfoss and the Danfoss logotype are trademarks of Danfoss A/S. All rights reserved.